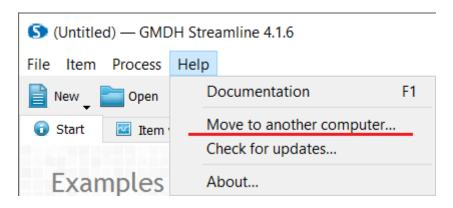
1.4. Switching to Another Computer

You can use the software on another computer by adding your current computer to our blacklist associated with your license key. You will not be able to activate GMDH Streamline on your current computer unless you have a new license key.

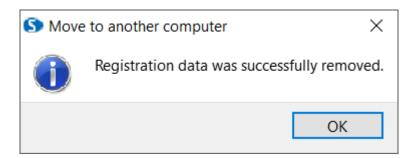
In the menu click **Help > Move to another computer**:



Enter your license key as confirmation:

Move to another computer $\qquad imes$			
Your license key	******	****	
WARNING: Your registration data will be deleted, and you'll be never able to register this computer again. As a confirmation, enter your license key.			
	ОК	Cancel	

Click **OK** to complete the deactivation process. The deactivated copy of GMDH Streamline will revert to the demo version of the software.



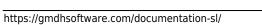
Now you can activate Streamline on a different computer.


Next: Using Streamline on a Mac

From: https://gmdhsoftware.com/documentation-sl/ - GMDH Streamline Docs

Permanent link: https://gmdhsoftware.com/documentation-sl/move

Last update: 2017/06/02 09:32





move